## ECONOMIC POLICY BRIEF

## Shelter from the Storm: Assessing the Economic Impacts of the Affordable Housing Bond Act of 2016 (SB 879 Beall)

June 2016

## **CONTACTS**

Alex Lantsberg, Northern California Carpenters Regional Council <u>alantsberg@nccrc.org</u> Matt Schwartz, California Housing Partnership <u>mschwartz@chpc.net</u>

In January 2016 Senator Jim Beall introduced SB 879 to provide \$3 billion through a statewide housing general obligation bond to fund existing and successful affordable housing programs in California, with the intent of making significant progress in addressing the state's deficit of more than 1.5 million affordable homes. SB 879 will fund the following existing state programs while helping to leverage billions in Federal, Local, and private funds for residential investment:

- \$1.5 billion for Multifamily Housing
- \$300 million for CalHome
- \$300 million for Joe Serna Farmworker Housing
- \$300 million for Local Housing Trust Fund Matching Grant
- \$600 million for Transit-Oriented Development & Infill Infrastructure

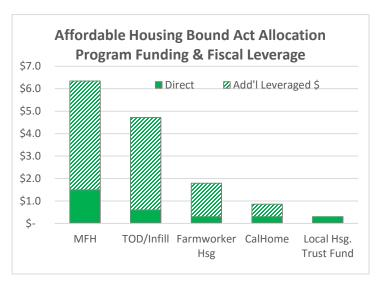
In collaboration with the California Housing Partnership, the research department of the Northern California Carpenters Regional Council (NCCRC) analyzed the economic impacts of the proposed bond. The NCCRC is affiliated with the United Brotherhood of Carpenters and represents more than 30,000 carpenters and affiliated craftspeople throughout Northern California.

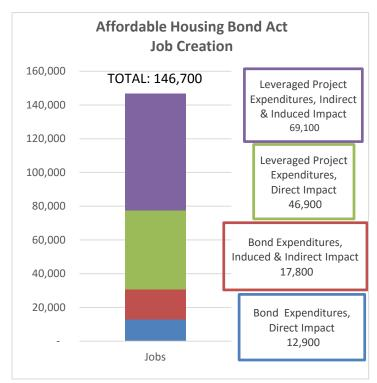
Taken together with and additional \$11 billion in leveraged funding, the impacts of the state's investment of \$3 billion over the 5-year bond implementation period are summarized below:

- Nearly 52,000 new and rehabilitated housing units
- 147,000 jobs
- More than \$9 billion in labor income
- \$24.5 billion in economic activity
- \$1.1 in additional local and state taxes & fee revenue

The state's directly funded expenditures alone would result in a total economic impact of approximately \$4.8 billion, nearly 1.6 times the amount authorized by the bond and produce almost 31,000 jobs, \$1.8 billion in labor income in every region of the state.

The financial returns to the state's economy produced by the Affordable Housing Bond go beyond simply direct program expenditures because the state's investment will be leveraged several-fold through Federal Low Income Housing Tax Credits, local funds, and private investment. Based on experience with Propositions 1C (2006) and 46 (2002), the state's direct \$3 billion investment is expected to be leveraged nearly fourfold to inject an additional \$11.1 billion into California's economy.<sup>1</sup>



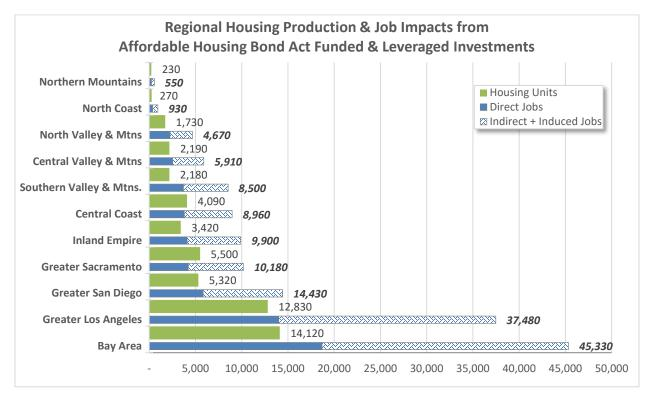


Design, development, and construction of the 52,000 housing units made possible as a result of the Affordable Housing Bond Act will create nearly 60,000 jobs across the state during the life of the grant program. More than 25,000 of those will be in construction occupations at family-supporting prevailing wages with health care and retirement benefits.<sup>2</sup> California's public works apprenticeship requirements will also create workforce development pathways for persons just establishing their construction careers. Additionally, this investment will create another 87,000 jobs in supporting industries (such as suppliers) as well as throughout the

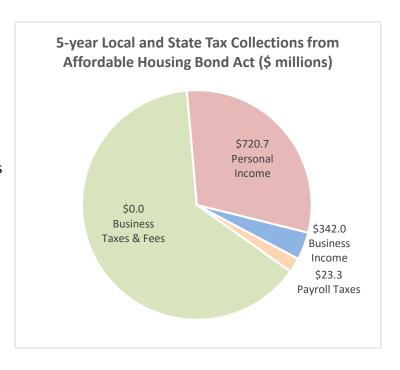
<sup>&</sup>lt;sup>1</sup> Regional allocations estimates are based on historic allocations of the state's allocation of prior investments in Proposition 1C. Leverage estimates are based on program-level historical levels of the Multi-Family Housing Program and the other programs funded through Proposition 1C and Proposition 46. Cost allocations for affordable housing construction impacts are derived from the 2014 California Affordable Housing Cost Study prepared for the California Department of Housing and Community Development ("HCD"), the California Tax Credit Allocation Committee ("TCAC"), the California Housing Finance Agency ("CalHFA"), and the California Debt Limit Allocation Committee ("CDLAC"). Land purchases, comprising 9% of affordable project costs according to the TCAC report, are excluded from the impact analysis since the purchase of land does not have intrinsic economic value.
<sup>2</sup> According to the 2012 Economic Census Construction 73% of workers employed in NAICS Sectors 236 Construction of Buildings & 238 Specialty Subcontractors were in construction occupations.

Shelter from the Storm: Assessing the Economic Impacts of the Affordable Housing Bond Act of 2016 (SB 879 Beall)
June 2016

broader economy as a result of household spending from the directly created jobs rippling through the state's economy.



Economic and job growth will also result in increases tax and fee collections for local governments and the state. The estimated state and local tax impact from the Affordable Housing Bond Act and the estimated leveraged dollars is \$1.1 billion over the 5-year program window. Business contributes the bulk of those tax revenues, with nearly \$720 million in property, sales, and use taxes. Corporate profits and dividends contribute another \$44 million and payroll taxes add more than \$23 million. Personal income, property, and sales taxes and fees make up the remaining \$342 million.



Shelter from the Storm: Assessing the Economic Impacts of the Affordable Housing Bond Act of 2016 (SB 879 Beall)
June 2016

This analysis was performed using the IMPLAN input-output model, the industry standard for economic impact analysis. Input-output analysis measures the inter-industry relationships within an economy. Specifically, input-output analysis is a means of measuring the market transactions between businesses and between businesses and consumers. The IMPLAN model allows for the examination of how a change in one sector affects the entire economy. In this way, input-output analysis is able to analyze the economic effects of additional affordable housing investments by measuring the multiplier, or ripple effect, as an initial change in one industry stimulates further changes in transactions between other businesses and households. The results are reported in 2016 dollars.