

# ALAMEDA COUNTY 2020 Affordable Housing Needs Report



California Housing Partnership California's Experts on Affordable Housing Finance, Advocacy & Policy

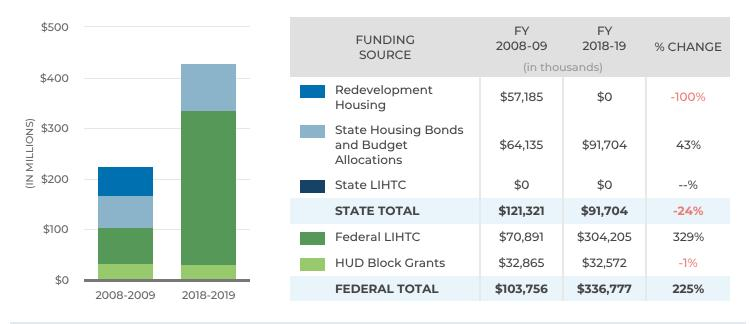
# **KEY FINDINGS**

- **51,732** low-income renter households in the county do not have access to an affordable home.
- Low-Income Housing Tax Credit production and preservation in Alameda County increased by 7% since 2016 while state production and preservation decreased 13%.
- 71% of extremely low-income households are paying more than half of their income on housing costs compared to just 2% of moderateincome households.

- Renters in Alameda County need to earn \$45.65 per hour — **3.2 times** the City of Oakland minimum wage — to afford the average monthly asking rent of \$2,374.
- In Alameda County, state funding decreased 24% while federal funding increased 225% for housing production and preservation from FY 2008-09 to FY 2018-19.

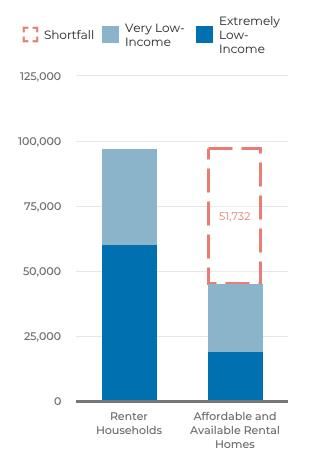
## FUNDING FOR HOUSING

In Alameda County, state funding **decreased 24**% while federal funding **increased 225**% for housing production and preservation from FY 2008-09 to FY 2018-19.



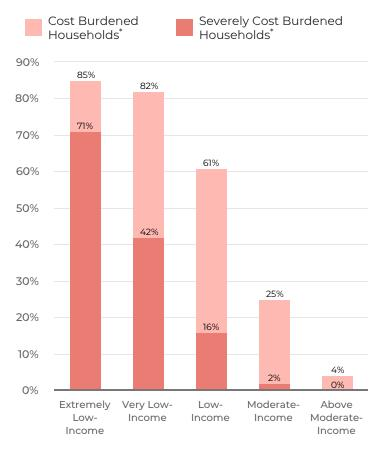
## AFFORDABLE HOMES SHORTFALL

**51,732** low-income renter households in Alameda County do not have access to an affordable home.



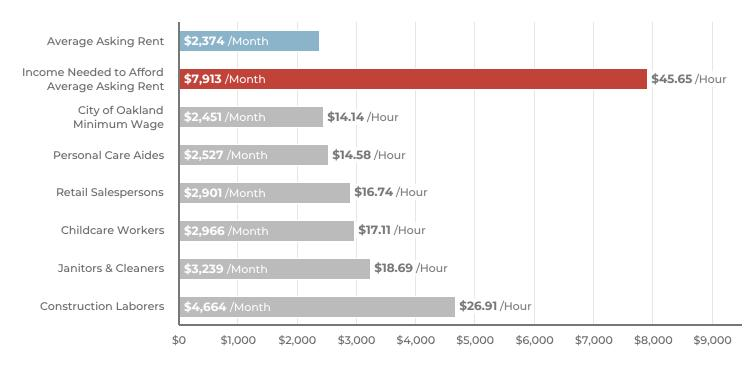
## COST BURDENED HOUSEHOLDS

**71%** of ELI households in Alameda County are paying more than half of their income on housing costs compared to just 2% of moderateincome households.



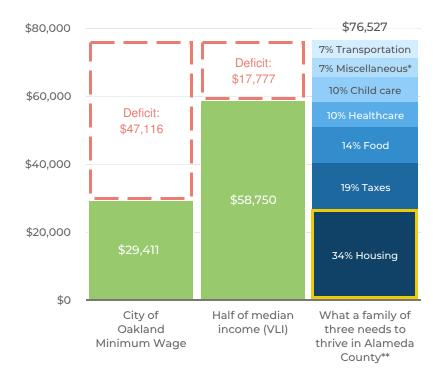
## WHO CAN AFFORD TO RENT

Renters need to earn **3.2 times** minimum wage to afford the average two-bedroom asking rent in Alameda County.



# COST OF LIVING

After paying the high cost of housing, very lowincome households in Alameda County are **short \$17,777** annually for basic needs.



# LIHTC PRODUCTION AND PRESERVATION

Alameda County's Low-Income Housing Tax Credit production and preservation **increased by 7%** from 2016-2019.

STATEWIDE				
TYPE	2016	2019	% CHANGE	
New Construction	8,539	7,813	-9%	
Acquisition & Rehab	15,032	12,686	-16%	
All	23,571	20,499	-13%	

ALAMEDA				
ТҮРЕ	2016	2019	% CHANGE	
New Construction	610	468	-23%	
Acquisition & Rehab	293	494	69%	
All	903	962	<b>7</b> %	

## STATEWIDE POLICY RECOMMENDATIONS

In addition to critical COVID-19 efforts, the Partnership calls on State leaders to take the following actions to provide relief to low-income families struggling with unaffordable and unstable housing:

- Make permanent the \$500 million annual increase to the California Low-Income Housing Tax Credit Program to jump-start affordable housing production and provide an additional \$100 million annually to rehabilitate existing affordable rental properties.
- Create a new Affordable Housing Preservation Tax Credit to preserve existing affordable housing at risk of conversion and to fight displacement pressures.
- Streamline Department of Housing and Community Development rental housing funding programs through a single application and award process to reduce development costs.
- Reduce the threshold for voter approval of local funding of affordable housing and infrastructure from 67 percent to 55 percent as was done for educational facilities in 2000.
- Exempt supportive housing and affordable housing funded by MHP, HOME or CDBG from CEQA reviews.
- Allow affordable housing to be built by right on land currently zoned for commercial or public uses and on church-owned lands.

## DATA SOURCES & NOTES

#### FUNDING FOR HOUSING

California Housing Partnership analysis of 2008-2009 annual Redevelopment Housing Activities Report; 2008-2009 and 2018-2019 Annual HCD Reports; 2008-2009 and 2018-2019 HUD CPD Appropriations Budget Reports; 2018-2019 California Strategic Growth Council, Affordable Housing Sustainable Communities Program 2008-2009 and 2018-2019 federal and state Low-Income Housing Tax Credits.

### AFFORDABLE HOMES SHORTFALL

California Housing Partnership analysis of 1-year American Community Survey (ACS) Public Use Microdata Sample (PUMS) data with HUD income levels. Methodology was adapted from NLIHC gap methodology.

## COST BURDENED HOUSEHOLDS

California Housing Partnership analysis of 1-year ACS PUMS data with HUD income levels. Methodology was adapted from NLIHC gap methodology.

\* Cost burdened households spend 30% or more of their income towards housing costs. Severely cost burdened households spend more than 50%.

### · WHO CAN AFFORD TO RENT

CoStar Group average asking rent for two bedroom as of January 2020. Bureau of Labor Statistics Average Annual Wage Data for California Occupations, 2019.

#### COST OF LIVING

United Ways of California, Real Cost Measure Household Budgets 2019. Please visit unitedwaysca.org/realcost for more information on what it takes to meet basic needs in communities across California.

\* The "miscellaneous" budget for a family of three includes all other categories not defined.

\*\* The household budget for a family of three uses a population weighted average to estimate the costs associated with one working adult and two children (one school-aged child and one teenager). Each percentage represents how much a family's annual budget is captured in each cost category (housing, child care, etc.).

### LIHTC PRODUCTION AND PRESERVATION

California Housing Partnership's Preservation Database, January 2020. Please note that this data does not include manager units or market rate units created through the LIHTC program.

### This report was produced by the California Housing Partnership | chpc.net

Danielle M. Mazzella, Preservation & Data Manager Lindsay Rosenfeld, Policy Research Manager Mark Stivers, Director of Legislative & Regulatory Advocacy Matt Schwartz, President & CEO

