

NEVADA COUNTY 2022 Affordable Housing Needs Report



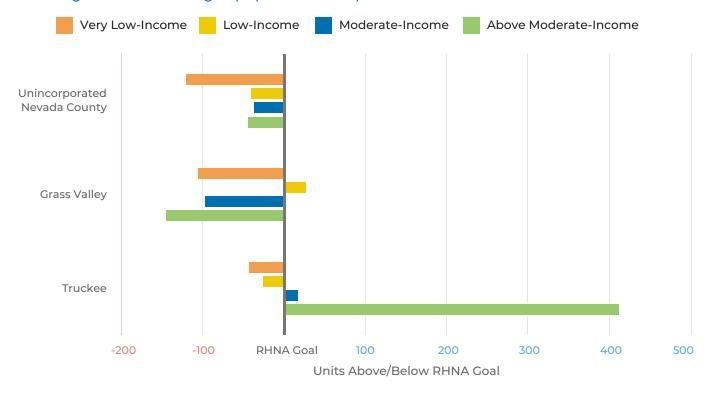
KEY FINDINGS

- Renters in Nevada County need to earn \$23.37 per hour - 1.6 times the state minimum wage - to afford the average monthly asking rent of \$1,215.
- Asking rents in Nevada County increased by 2.9% between Q4 2020 and Q4 2021.
- Low-Income Housing Tax Credit production and preservation in Nevada County remained low in 2020 and 2021.

- State and federal funding for housing production and preservation in Nevada County is \$44 million, a 36% decrease from the year prior.
- With the addition of Homekey, the interim and permanent housing supply available in Nevada County in 2021 for persons experiencing homelessness was 246 beds.

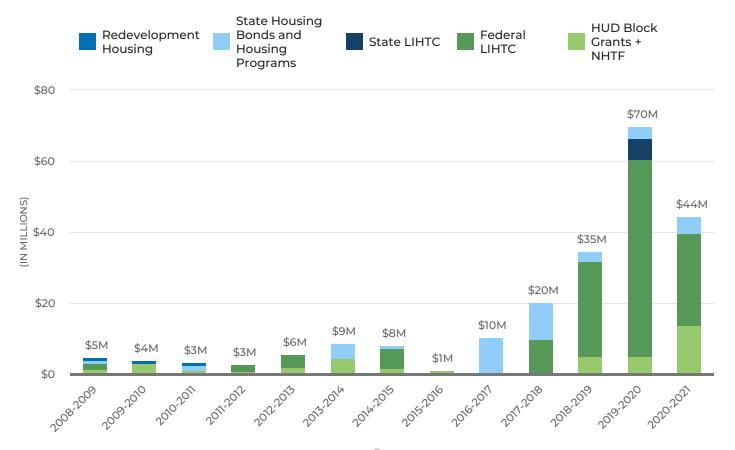
PROGRESS TOWARDS RHNA

Progress of Nevada County jurisdictions towards 5th cycle Regional Housing Needs Allocation production goals for all income groups (2020 APR data).



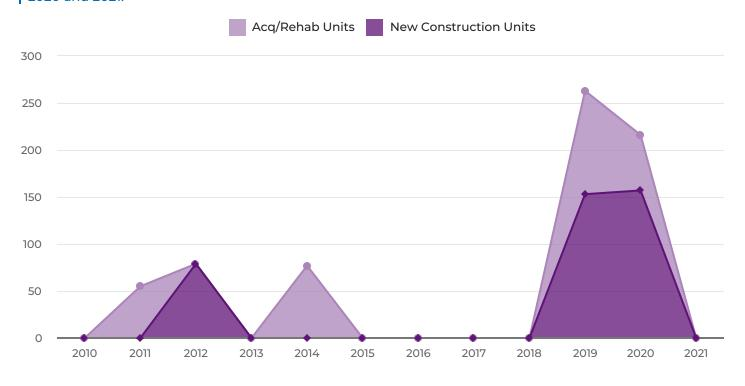
STATE & FEDERAL FUNDING

State and federal funding for housing production and preservation in Nevada County is \$44 million, a **36% decrease** from the year prior.



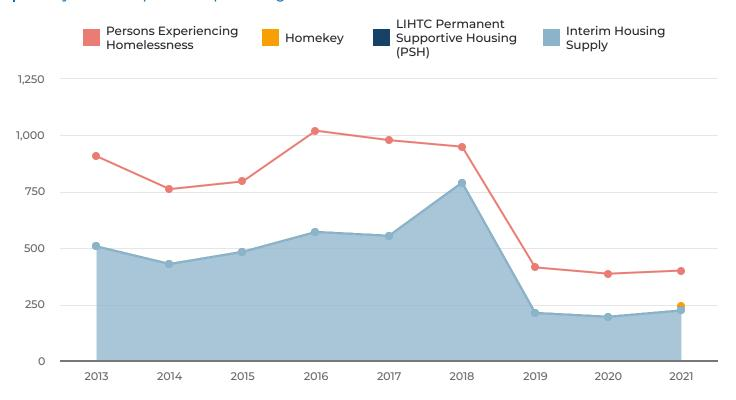
LIHTC PRODUCTION AND PRESERVATION

Low-Income Housing Tax Credit production and preservation in Nevada County remained low in 2020 and 2021.



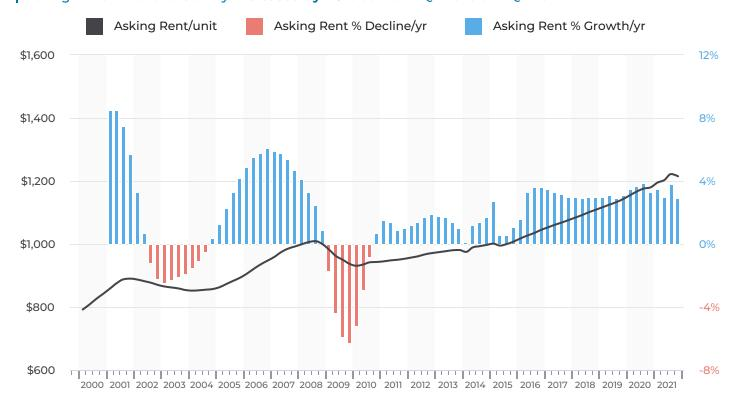
HOUSING FOR PERSONS EXPERIENCING HOMELESSNESS

With the addition of Homekey, the interim and permanent housing supply available in Nevada County in 2021 for persons experiencing homelessness was **246 beds**.



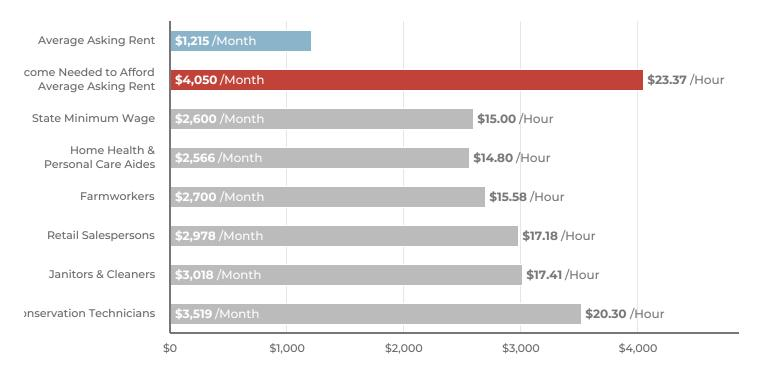
ASKING RENT TRENDS

Asking rents in Nevada County increased by 2.9% between Q4 2020 and Q4 2021.



WHO CAN AFFORD TO RENT

Renters need to earn **1.6 times** minimum wage to afford the average asking rent in Nevada County.



HOW POLICYMAKERS CAN HELP

- 1. INVEST IN OUR VALUES
- 2. PROMOTE FAIRNESS
- 3. PROTECT PEOPLE
- 4. REIMAGINE GROWTH
- 5. CREATE EFFICIENCY & ACCOUNTABILITY



Learn more: roadmaphome2030.org

DATA SOURCES & NOTES

PROGRESS TOWARDS RHNA

California Department of Housing and Community Development (HCD) 5th Cycle Annual Progress Report Permit Summary, July 2021.

FUNDING FOR HOUSING

California Housing Partnership analysis of HCD Program Awards and Annual Reports, U.S. Department of Housing and Urban Development (HUD) CPD Appropriations Budget Reports, California Housing Finance Agency (CalHFA) Mixed Income Program, California Business, Consumer Services and Housing Agency (BCHS) Program Reports, California Strategic Growth Council (SGC) Affordable Housing Sustainable Communities Program, and federal and state Low-Income Housing Tax Credits (LIHTC).

LIHTC PRODUCTION AND PRESERVATION

California Housing Partnership's Preservation Database, February 2022. Please note that this data does not include manager units or market rate units created through the LIHTC program.

HOUSING FOR PERSONS EXPERIENCING HOMELESSNESS

HUD Point-in-Time (PIT) Housing Inventory Count (HIC) reports, 2013–2021. California Housing Partnership's Preservation Database, February 2022.

ASKING RENT TRENDS

CoStar Group average asking rent for two-bedroom apartments (accessed January 2022).

Data is only one part of the story. To find out more about proposed solutions, contact us (chpc.net/contact) or reach out to our local/regional partners (chpc.net/advocacy-partners).

